BERMAD Irrigation



350 Series

Filter Stations

Filter Backwash Hydraulic Valve

2X2 Plastic

IR-2x2-350-P

The BERMAD Model IR-2x2-350-P is a compact 3-port valve, in a T configuration. It is double chambered, hydraulically operated, and diaphragm actuated. Designed for automatic backwashing of filtration systems, the BERMAD Model IR-2x2-350-P is available in Angle flow (A) and Straight flow (S) configurations.





Straight Flow

Features and Benefits

- Line Pressure Driven
- Double Chambered Design
 - Wide application range
 - Requires low actuation pressure
 - Protected diaphragm
- Dynamic Sealing
 - Seals at very low pressure
 - Prevents seal friction and erosion
- Engineered Plastic Valve Design
 - Highly durable, chemical and cavitation resistant
- Short Valve Travel
 - Smooth changes of flow direction
 - Eliminates mixing of supply and waste water
- User- Friendly
 - Can be installed in various orientations
 - Simple in-line inspection and service



Typical Applications

- Automatic Backwash of Filter Batteries
 - Gravel Filters
 - Disc Filters
 - Screen Filters
- Single Filter Autonomic Backwash System
- Angled or Straight Installations

- [1] BERMAD Model IR-2x2-350-A-P allows flow into the filter, switches closed upon pressure rise command blocking inlet to filter and enables backwash flow from the filter.
- [2] BERMAD Backwash Flow Control Valve Model IR-470-beKU
- [3] BERMAD Water meter Model WPH
- [4] BERMAD Air Valve Model ARA-A-P-P



BERMAD Irrigation

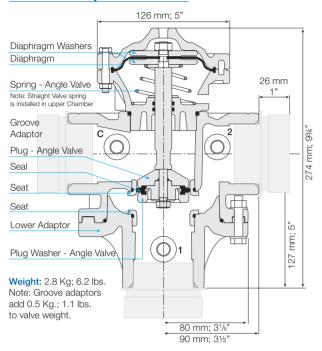
IR-2x2-350-P

For full technical details, refer to Engineering Section.

350 Series

Filter Stations

Technical Specifications



Technical Data

Control Chamber Displacment Volume: 0.13 liter; 0.04 gallon

Operating Pressure: 0.7-10 bar; 10-145 psi

External Operating Pressure: 85%-100% of operating pressure

Maximum Temperature: 65°C;150°F

End Connections: Threaded, Grooved (with adaptors)

Flow Patterns:

Angled Flow, Reverse Angled Flow, Straight Flow, Reverse Straight Flow

Materials

Valve Body, Separating Partition & Lower Adaptor:

Polyamide 6 – 30GF Black

Cover: Polyamide 6 – 30GF

Angle Flow: Black

Straight Flow: Gray

Diaphragm: NR-AL52 Nylon Fabric Reinforced

Seats, Diaphragm Washers: Brass

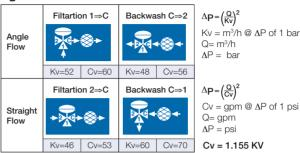
Plug, Plug Washer: Acetal Copolymer Black

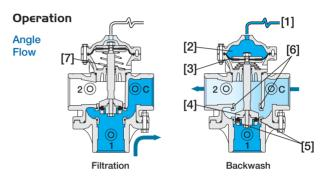
Stopper Disk: PVC-U Seal, O-Rings: NBR

Spring: Stainless Steel AISI 302 Shaft: Stainless Steel AISI 303

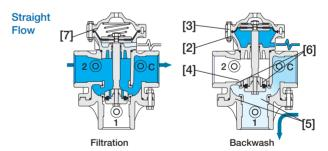
External Bolts, Studs, Nuts & Disks: Stainless Steel

Hydraulic Data





A Hydraulic Command [1], which pressurizes the Upper Control Chamber [2], forces the Diaphragm [3] actuated Plug Assembly [4] to move towards the Supply Port Seat [5], eventually sealing it drip tight. This allows flow from the filter through the Drain Port Seat [6]. Venting the upper control chamber causes the line pressure, together with the Spring [7] force, to move the Valve back to filtration mode.



A Hydraulic Command [1], which pressurizes the Lower Control Chamber [2], forces the Diaphragm [3] actuated Plug Assembly [4] to move towards the Supply Port Seat [5], eventually sealing it drip tight. This allows flow from the filter through the Drain Port Seat [6]. Venting the upper control chamber causes the line pressure, together with the Spring [7] force, to move the Valve back to filtration mode.

How to Order

Please specify the requested valve in the following sequence: (for more options, refer to Ordering Guide.)



